

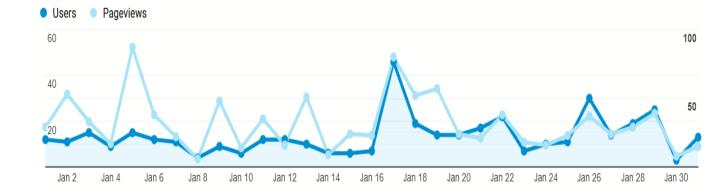


The Falmouth Historical Society
Online Presence

February 1, 2022

Website Activity

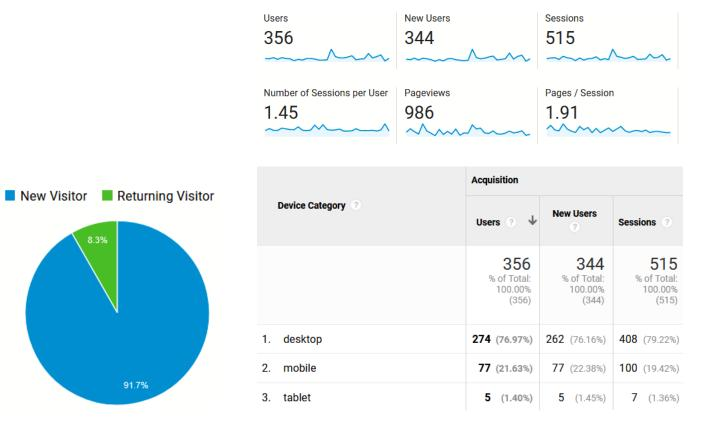
January 2022- "What"



Page	Pageviews ⑦	Unique Pageviews
	986 % of Total: 100.00% (986)	821 % of Total: 100.00% (821)
1. Home	309 (31.34%)	255 (31.06%)
2. About Falmouth – Colonial Origins	75 (7.61%)	63 (7.67%)
3. 2022 Annual Meeting	41 (4.16%)	32 (3.90%)
4. Falmouth Historical Maps	39 (3.96%)	37 (4.51%)
5. Falmouth History References	30 (3.04%)	30 (3.65%)
6. Falmouth Retrospective	23 (2.33%)	19 (2.31%)
7. About Falmouth – From Town to	19 (1.93%)	16 (1.95%)
8. About FHS	18 (1.83%)	17 (2.07%)
9. Board of Directors	17 (1.72%)	16 (1.95%)
10. Falmouth Family References	16 (1.62%)	16 (1.95%)

Website Activity

January 2022 - "Who"



Country	Users % Users
1. 📑 United States	283 79.49%
2. China	53 14.89%
3. 💶 India	4 1.12%
4. Poland	4 1.12%
5. Ill Ireland	3 0.84%
6. 🔲 Germany	2 0.56%
7. 📰 Australia	1 0.28%
8. 🚺 Canada	1 0.28%
9. II France	1 0.28%
10. 😹 South Korea	1 0.28%
City	Users % Users
City 1. (not set)	Users % Users 57 15.83%
1. (not set)	57 15.83%
1. (not set) 2. Ashburn	57 15.83% 40 11.11%
1. (not set) 2. Ashburn 3. Columbus	57 15.83% 40 11.11% 30 8.33%
1. (not set) 2. Ashburn 3. Columbus 4. Falmouth	57 15.83% 40 11.11% 30 8.33% 26 7.22%
1. (not set) 2. Ashburn 3. Columbus 4. Falmouth 5. Portland	57 15.83% 40 11.11% 30 8.33% 26 7.22% 18 5.00%
1. (not set) 2. Ashburn 3. Columbus 4. Falmouth 5. Portland 6. Coffeyville	57 15.83% 40 11.11% 30 8.33% 26 7.22% 18 5.00% 10 2.78%
 (not set) Ashburn Columbus Falmouth Portland Coffeyville Boston 	57 15.83% 40 11.11% 30 8.33% 26 7.22% 18 5.00% 10 2.78% 9 2.50%

Who are they?

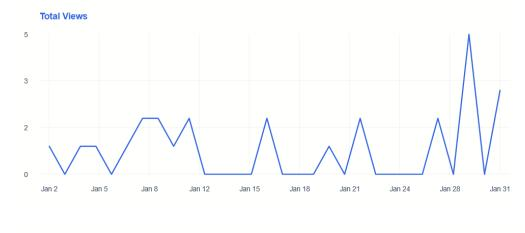
91.7%

How do they get here?

Where do they come from?

Facebook Activity

January 2022





No posts, but the website address was updated in January



50

40

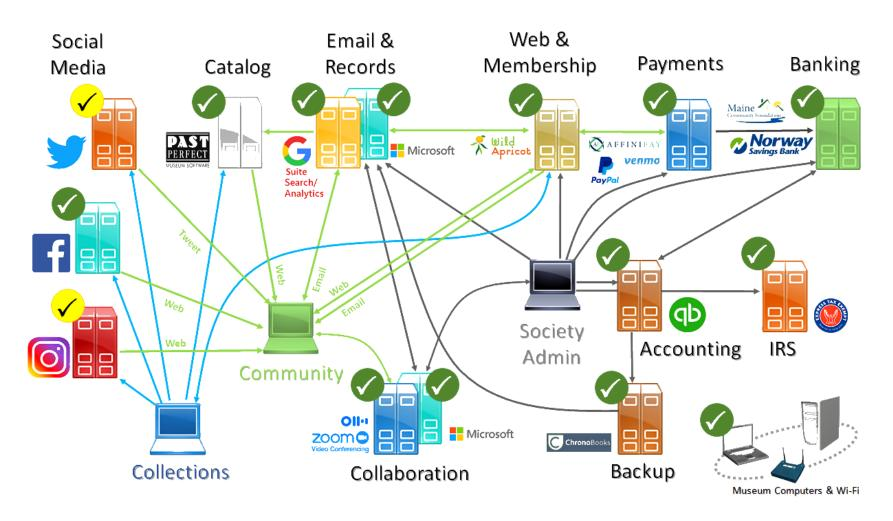
30

20

10

System Status

February 2022



<u>Activity</u>

- Digital catalog development underway (PP)
- Website expansion underway