

Board Meeting

The Falmouth Historical Society June 1, 2021





Secretary's Report Treasurer's Report Committee Reports

- Programs
- Museum Operation & Exhibits
- Collections
- Local History

- Communications
- Merchandise
- Museum Buildings & Grounds
- Technology
- Development
- New Business



Secretary's Report

<u>Agenda</u> Secretary's Report Treasurer's Report Committee Reports

- Programs
- Museum Operation
 & Exhibits
- Collections
- Local History
- Communications
- Merchandise
- Museum Buildings
 & Grounds
- Technology
- Development

New Business







Secretary's Report

<u>Agenda</u> Secretary's Report Treasurer's Report Committee Reports

- Programs
- Museum Operation & Exhibits
- Collections
- Local History
- Communications
- Merchandise
- Museum Buildings
 & Grounds
- Technology
- Development

New Business

Membership report

	Primary	<u>Family</u>	<u>Sponsors</u>	<u>Total</u>
Current members	56	18	2	76
Members pending renewal	10	2		12
Total	66	20	2	88
Lapsed	14	2		16



<u>Agenda</u> Secretary's Report Treasurer's Report Committee Reports

- Programs
- Museum Operation & Exhibits
- Collections
- Local History
- Communications
- Merchandise
- Museum Buildings & Grounds
- Technology
- Development

New Business

Budget Monthly financials





Agenda Secretary's Report Treasurer's Report Committee Report

New Business

Financial Report

Committee Reports		ACCOUNT BALANCES	
 Programs Museum Operation & Exhibits 	Checking—Society \$642.82	Checking—Internet \$933.43	Savings—Museum \$1,623.17
 Collections Local History Communications Merchandise 	Maine Community Fou PayPal	ndation—The FHS Fund	\$18,241.88 \$0.00
 Museum Buildings & Grounds Technology Development 	Accounts receivable Accounts payable =		



INCOME AND EXPENSE

<u>Agenda</u> Secretary's Report Treasurer's Report

Committee Reports

- Programs
- Museum Operation
 & Exhibits
- Collections
- Local History
- Communications
- Merchandise

 Museum Buildings & Grounds

- Technology
- Development

New Business

Statement of Activity
July 2020 - May 2021

		JUL 2020	AUG 2020	SEP 2020	OCT 2020	NOV 2020	DEC 2020	JAN 2021	FEB 2021	MAR 2021	APR 2021	MAY 2021	TOTAL
	Revenue												
	Donations		20.00		41.96	264.00		100.00	10.00		376.00	5.00	\$816.96
	Dues	215.06	80.00	80.00		30.00		380.00	1,356.45	639.95	230.00	289.99	\$3,301.45
	Investments	0.10	0.10	0.10	0.09	0.07	0.06	0.06	0.06	0.06	0.04	0.04	\$0.78
ion	Sales		44.00	26.00									\$70.00
.011	Total Revenue	\$215.16	\$144.10	\$106.10	\$42.05	\$294.07	\$0.06	\$480.06	\$1,366.51	\$640.01	\$606.04	\$295.03	\$4,189.19
	GROSS PROFIT	\$215.16	\$144.10	\$106.10	\$42.05	\$294.07	\$0.06	\$480.06	\$1,366.51	\$640.01	\$606.04	\$295.03	\$4,189.19
	Expenditures												
	Fees		59.90		20.00				35.00				\$114.90
	Information Services									920.00			\$920.00
	Insurance							225.00			1,400.00		\$1,625.00
	Maintenance			312.00						60.00			\$372.00
5	Membership					98.00		35.00	60.00	175.00			\$368.00
	Misc	2.32	7.74						4.35	6.07	7.14	6.08	\$33.70
	Office Expense	216.00			41.96			160.00	76.45			99.99	\$594.40
	Utilities	197.54	204.58	208.04	211.25	202.58	217.93	230.36	284.50	297.76	210.65	173.28	\$2,438.47
gs	Total Expenditures	\$415.86	\$272.22	\$520.04	\$273.21	\$300.58	\$217.93	\$650.36	\$460.30	\$1,458.83	\$1,617.79	\$279.35	\$6,466.47
	NET OPERATING REVENUE	\$ -200.70	\$ -128.12	\$ -413.94	\$-231.16	\$ -6.51	\$ -217.87	\$-170.30	\$906.21	\$-818.82	\$ -1,011.75	\$15.68	\$ -2,277.28



Agenda

Treasurer's Report

YEAR-TO-DATE PERFORMANCE

Budget vs. Actuals: FY20-21 - FY21 P&L July 2020 - May 2021

Secr	etary's	Report
Trea	surer's	Report
C	• • • •	D

Committee Reports

- Programs
- Museum Operation & Exhibits
- Collections
- Local History
- Communications
- Merchandise
- Museum Buildings
 & Grounds
- Technology
- Development
- New Business

		TOTAL		
	ACTUAL	BUDGET	OVER BUDGET	
Revenue				
Donations	816.96		816.96	
Dues	3,301.45		3,301.45	
Investments	0.78		0.78	
Sales	70.00		70.00	
Total Revenue	\$4,189.19	\$0.00	\$4,189.19	
GROSS PROFIT	\$4,189.19	\$0.00	\$4,189.19	
Expenditures				
Fees	114.90	115.00	-0.10	
Information Services	920.00	920.00	0.00	
Insurance	1,625.00	1,625.00	0.00	
Maintenance	372.00	412.00	-40.00	
Membership	368.00	233.00	135.00	
Misc	33.70	55.00	-21.30	
Office Expense	594.40	716.00	-121.60	0 1 1
Utilities	2,438.47	2,395.00	43.47	On budget
Total Expenditures	\$6,466.47	\$6,471.00	\$ -4.53	0
NET OPERATING REVENUE	\$ -2,277.28	\$ -6,471.00	\$4,193.72	



Agenda	LIQUIDITY		
Secretary's Report	Operating Accounts Balance	\$3,199	
Treasurer's Report	Less Accounts Payable	\$173	
Committee ReportsPrograms	Less Remaining Budgeted Expenses	\$395	
Museum Operation	Plus Estimated Revenue from Dues	\$100	P 1
& Exhibits	Projected Fiscal Year End Balance	\$2,731 🔶	Exceeds target by \$839
Collections			Dy \$039
Local History			
Communications	Withdrawal from Foundation planned for July		

- Merchandise
- Museum Buildings & Grounds
- Technology
- Development

New Business

Amount depends upon FY22 budget



Programs Committee

<u>Agenda</u> Secretary's Report Treasurer's Report Committee Reports

- Programs
- Museum Operation & Exhibits
- Collections
- Local History
- Communications
- Merchandise
- Museum Buildings
 & Grounds
- Technology
- Development

New Business







Museum Operations & Exhibits Committee

<u>Agenda</u> Secretary's Report Treasurer's Report Committee Reports

- Programs
- Museum Operation
 & Exhibits
- Collections
- Local History
- Communications
- Merchandise
- Museum Buildings & Grounds
- Technology
- Development

New Business

Protocols for reopening

- Precautions
- Signage





Collections Committee

<u>Agenda</u> Secretary's Report Treasurer's Report Committee Reports

- Programs
- Museum Operation & Exhibits
- Collections
- Local History
- Communications
- Merchandise
- Museum Buildings & Grounds
- Technology
- Development New Business

Acquisitions

Photo albums

- Two volumes with 168 photographs
- Many appear to be in North Falmouth ca. 1900



Artifacts from the late Ralph Bonville

- Passed away April 2021, æ 102
- Lived in Falmouth for 70 years



Ralph Bonville while serving in the Pacific during WWII



Collections Committee

<u>Agenda</u> Secretary's Report Treasurer's Report Committee Reports

- Programs
- Museum Operation
 & Exhibits
- Collections
- Local History
- Communications
- Merchandise
- Museum Buildings
 & Grounds
- Technology
- Development

New Business







ne Keyword Search Advanced Search Random Images Archives Photos Libraries Object

Welcome to our Online Collections Database!

Tips for Searching

Keyword Search

The Keywoord Search button allows you to perform a general search across multiple fields for any catalog records online. Keyword searches use OR as the default connected between words (e.g. a search for Handy Branch will return records associated with Hanky OR Areach). If you want to find records where both exprorts are found, type in AND between the two words. To search for a specific phrase, be sure to put the phrase within quotes (e.g. "Rocky Pine Reanch"). You can also use the asterisk (*) as a wildcard (e.g. a search for histor" would come up with records containing history. histories, historical, etc.). Searches are not case sensible.

Advanced Search

https://thefhs.pastperfectonline.com/

Archives	139
Photos	75
Library	191
Objects	218
Total	623



Local History

<u>Agenda</u> Secretary's Report Treasurer's Report Committee Reports

- Programs
- Museum Operation & Exhibits
- Collections
- Local History
- Communications
- Merchandise
- Museum Buildings & Grounds
- Technology
- Development

New Business

Responses to Inquiries

Conducted research; received/responded via email

	May
Collections	2
Family History	-
Property History	2
Local History	1
Other	-
Total	5



Local History

<u>Agenda</u> Secretary's Report Treasurer's Report Committee Reports

- Programs
- Museum Operation & Exhibits
- Collections
- Local History
- Communications
- Merchandise
- Museum Buildings & Grounds
- Technology
- Development New Business

Website Expansion

Category	Visible	Items/New	Status
Research – Ancient Falmouth	×		
Research – Family History	×		
Research – Property History	×		
Research – Historical References	\checkmark	6 / 0	
Research – Family References	\checkmark	5 / 0	
Research – Historical Maps	\checkmark	14 / 0	
Members Only Newsletters	\checkmark	25 / 0	
Members Only – Local Resources	×		
Members Only – Local Research	\checkmark	3 / 0	



Communications Committee

<u>Agenda</u> Secretary's Report Treasurer's Report Committee Reports

- Programs
- Museum Operation
 & Exhibits
- Collections
- Local History
- Communications
- Merchandise
- Museum Buildings & Grounds
- Technology
- Development

New Business

Newsletter

- Delayed due to server issue
- Plan to have table outside polls
 - Setup Monday p.m. (06/07)





Merchandise Committee

<u>Agenda</u> Secretary's Report Treasurer's Report Committee Reports

- Programs
- Museum Operation & Exhibits
- Collections
- Local History
- Communications
- Merchandise
- Museum Buildings & Grounds
- Technology
- Development


New Business

Cookbook

- Two meetings
- Building galley for volume I; halfway through last (5th) section

Tote

• Still pending a visit to BGA in Cumberland







Museum Building & Grounds Committee

<u>Agenda</u> Secretary's Report Treasurer's Report Committee Reports

- Programs
- Museum Operation
 & Exhibits
- Collections
- Local History
- Communications
- Merchandise
- Museum Buildings
 & Grounds
- Technology
- Development

New Business

Preparation for reopening

- Water
- Cleaning
- Fans for cooling and airflow
- Move back into office/kitchen
- Move Tidewater artifacts to loft

Roofing issue

Septic





Technology Committee

<u>Agenda</u> Secretary's Report Treasurer's Report Committee Reports

- Programs
- Museum Operation
 & Exhibits
- Collections
- Local History
- Communications
- Merchandise
- Museum Buildings & Grounds
- Technology
- Development

New Business

Technology Activity

• Nothing Significant to Report





Website Activity May 2021 – "Who"

- Agenda •
- Secretary's Report •
- Treasurer's Report .
- Committee Reports ۲
 - Programs
 - Museum Operation & Exhibits
 - Collections
 - Local History
 - Communications
 - Merchandise
 - Museum Buildings & Grounds
 - Technology
 - Development
- New Business •





Who are they?

Users	New Users		Devi
377	368		Devi
Sessions	Number of Sessions per User		
457	1.21		
- <u></u>	~		
		1.	de
Pageviews	Pages / Session		
1,354	2.96	2.	mo
$\dot{\wedge}$	^	3.	tat

How do they get here?

Device Category 🕜	Users 🤉 🗸	New Users	Sessions ?
	377 % of Total: 100.00% (377)	368 % of Total: 100.00% (368)	457 % of Total: 100.00% (457)
1. desktop	241 (63.93%)	233 (63.32%)	313 (68.49%)
2. mobile	128 (33.95%)	128 (34.78%)	135 (29.54%)
3. tablet	8 (2.12%)	7 (1.90%)	9 (1.97%)

	Country	Users	% Users
1.	United States	67	84.81%
2.	China China	9	11.39%
3.	France	1	1.27%
4.	Cambodia	1	1.27%
5.	🔲 Sri Lanka	1	1.27%

Where do they come from?

	City	Users	% Users	
1.	Falmouth	13	16.05%	
2.	Portland	7	8.64%	
3.	Boston	6	7.41%	
4.	Shanghai	4	4.94%	
5.	South Portland	4	4.94%	
6.	Zhengzhou	3	3.70%	
7.	York	3	3.70%	
8.	(not set)	2	2.47%	
9.	Beijing	2	2.47%	
10	. Falmouth	2	2.47%	



Website Activity May 2021 – "What"

• <u>Agenda</u>

- Secretary's Report
- Treasurer's Report
- Committee Reports
 - Programs
 - Museum Operation & Exhibits
 - Collections
 - Local History
 - Communications
 - Merchandise
 - Museum Buildings & Grounds
 - Technology
 - Development
- New Business

 Users
 Pageviews

 100
 400

 50
 200

 May 2
 May 4
 May 8
 May 10
 May 12
 May 16
 May 18
 May 20
 May 22
 May 24
 May 26
 May 28
 May 30

How much are they viewing?

Page 🕐	Pageviews ? ↓	Unique Pageviews
	1,354 % of Total: 100.00% (1,354)	833 % of Total: 100.00% (833)
1. Home	269 (19.87%)	218 (26.17%)
2. About Falmouth	115 (8.49%)	99 (11.88%)
3. Archived Documents	66 (4.87%)	10 (1.20%)
4. 2021 Documents	29 (2.14%)	2 (0.24%)
5. February 2020 Board Meeting	29 (2.14%)	4 (0.48%)
6. May 2021 Board Meeting	25 (1.85%)	10 (1.20%)
7. Falmouth Historical Maps	23 (1.70%)	22 (2.64%)
8. March 2021 Board Meeting	21 (1.55%)	5 (0.60%)
9. Falmouth History References	19 (1.40%)	17 (2.04%)
10. 2021 Board and Annual Meetings	17 (1.26%)	6 (0.72%)

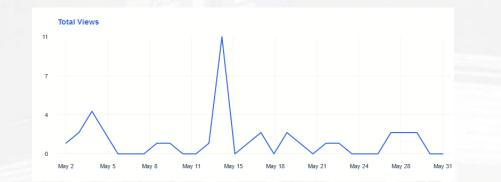
What are they viewing?



Facebook Activity January 2021

(No posts in May)

- <u>Agenda</u>
- Secretary's Report
- Treasurer's Report
- Committee Reports
 - Programs
 - Museum Operation
 & Exhibits
 - Collections
 - Local History
 - Communications
 - Merchandise
 - Museum Buildings
 & Grounds
 - Technology
 - Development
- New Business



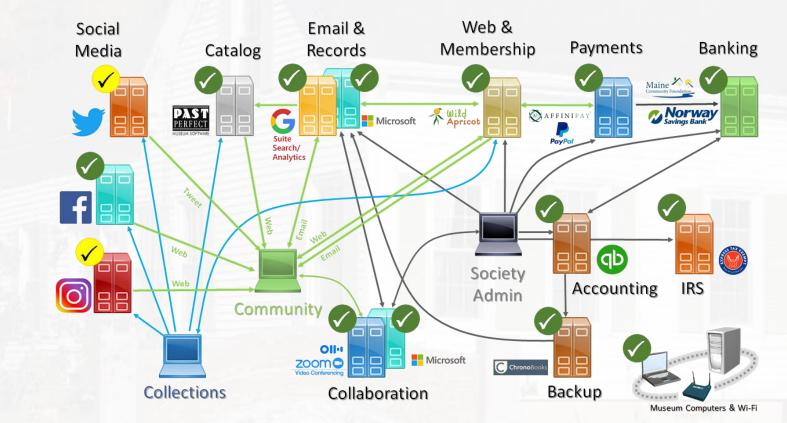






System Status June 2021

- <u>Agenda</u>
- Secretary's Report
- Treasurer's Report
- Committee Reports
 - Programs
 - Museum Operation
 & Exhibits
 - Collections
 - Local History
 - Communications
 - Merchandise
 - Museum Buildings
 & Grounds
 - Technology
 - Development
- New Business





Development

<u>Agenda</u> Secretary's Report Treasurer's Report Committee Reports

- Programs
- Museum Operation & Exhibits
- Collections
- Local History
- Communications
- Merchandise
- Museum Buildings
 & Grounds
- Technology
- Development

New Business

Nothing significant to report



New Business

Agenda Secretary's Report Treasurer's Report Committee Reports

- Programs
- Museum Operation
 & Exhibits
- Collections
- Local History
- Communications
- Merchandise
- Museum Buildings & Grounds
- Technology
- Development

New Business